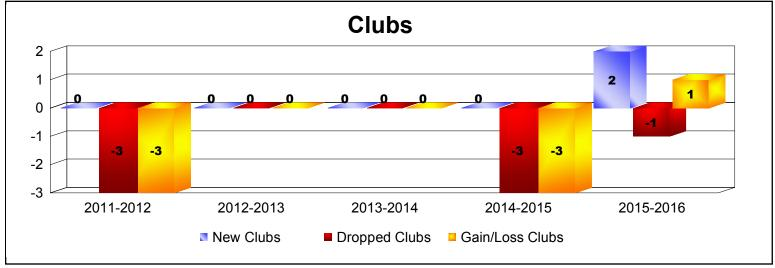
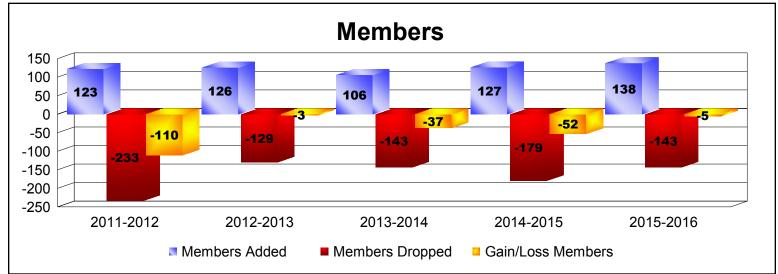
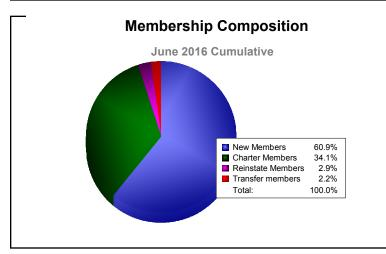
District 25 G

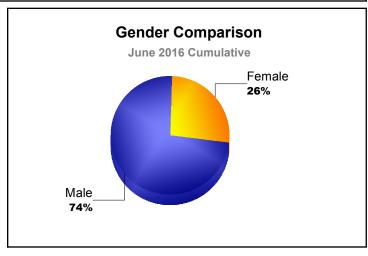
As of June 2016 Cumulative

Year	New Clubs	Dropped Clubs	Gain/ Loss Clubs	New Members	Charter Members	Reinstate Members	Transfer Members	Total Member Added	Total Members Dropped	Gain/ Loss Members
2011-2012	0	-3	-3	91	0	3	29	123	-233	-110
2012-2013	0	0	0	110	0	8	8	126	-129	-3
2013-2014	0	0	0	96	0	6	4	106	-143	-37
2014-2015	0	-3	-3	112	0	8	7	127	-179	-52
2015-2016	2	-1	1	84	47	4	3	138	-143	-5
Average	0	-1	-1	99	9	6	10	124	-165	-41









MBR0065 Page 1 of 1 9/15/2016 10:41:40AM